

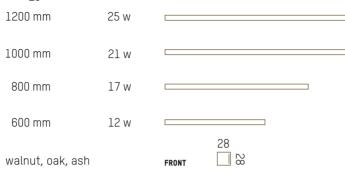
LED₂₈ FIX

LED₂₈ provides sophisticated illumination for all kinds of spaces.

It is ideal for any interior where there is need for efficient lighting and classic minimalistic design.

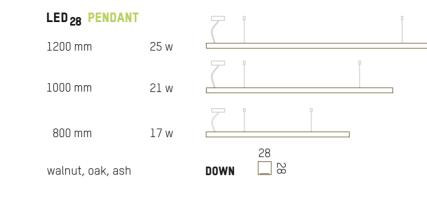
Choose from three thin, versatile models with multiple size options. Available in walnut, oak and ash, perfected with an elegant organic oil wax finish.

The Fix model gives a forward-facing light and can be easily and subtly attached to a wall or ceiling. Available in four different lengths.




LED 28 FIX MODELS

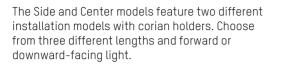




The Pendant model offers three different lengths, providing plenty of variations for lighting different interiors.



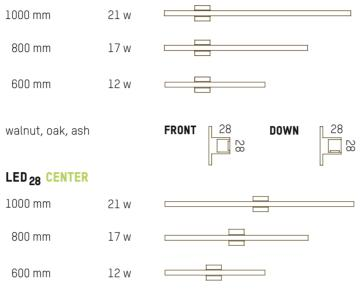


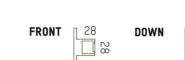


Installation on the wall or to the ceiling. The holders fit into a regular 75 or 92 mm enclosure. If a deeper enclosure is used, the power supply can be fitted into the enclosure as well. Otherwise the power supply must be installed at a maximum of 3 m from the lamp into the wall, ceiling or to a specific location.

LED 28 SIDE

walnut, oak, ash






28

LED₂₈ SIDE AND CENTER MODELS









FIX MODELS ASSEMBLY

Attach the steel holder to the wall or ceiling. Connect the power source cables to the lamp's connectors. Place and level the lamp on the steel holder and tighten screws.

Insert the lamp's attachment pegs into the holes in the corian holder. Tighten screws.

100 mm

100 mm


SIDE AND CENTER MODELS ASSEMBLY

RATED POWER	12-36 W
VOLTAGE	220 240 V 50/60 Hz
OUTPUT	18-38 V 700 mA
CORD LENGTH	Standard 2 m, on request max. 3 m, transparent
POWER SUPPLY	Lightech, Trailing edge dimmable
POWER BOX	White ceiling cup RAL 9016
KELVIN Lumen	3000 K 600 mm / 340 lm, 800 mm / 450 lm 1000 mm / 560 lm, 1200 mm / 670 lm
PACKAGE SIZE	100 x 1150 x 1020-1620 mm
PACKAGE WEIGHT	1,3-2 kg
ASSEMBLY	Easy, adjustable installation. The plastic-covered wire is 1,5 mm thick with a maximum length of 3 m. The lamps can be serial connected, making it possible to power several lamps with one power supply.





INDOOR USE ONLY



Install in accordance with national and local electrical codes. All installation works must be performed with specialized personnel.

- + - - +

IUNTO CREATES DESIGN THAT MAKES A DIFFERENCE.

Our products are handmade with love at our own workshop in Järvenpää, Finland.



TEL.: +358 10 421 3000 | MAIL@TUNTO.COM | WWW.TUNTO.COM